

My Learning My Future

Where can studying Food and Nutrition take you?

Highlighting the relevance of Food and Nutrition to future careers and opportunities



Why Food and Nutrition matters

Have you ever considered where studying Food and Nutrition can take you?

Today, we'll be exploring some of the career opportunities that are available to you, as well as the various pathways you can take to get there. What pathways can you take with this subject?

> What careers can you think of that use Food and Nutrition?

Why is Art & Design an important subject? Why Food science matters | Institute of Food Technology What do you think these roles involve (daily task, etc.)?

*≚***CAREERS** &

ENTERPRISE

COMPANY

What skills do you think you might need for these roles?



Explore a career as a...

Here are some example roles and careers linked to

Food and Nutrition





Explore a career as a...

Here are some example roles and careers linked to

Food and Nutrition





Discover more about the role

Explore careers using <u>National Careers Service</u> and find out about what jobs involve and how they are right for you

Includes:

- Average salary
- Typical hours
- Work patterns
- Pathways/How to become
- Essential Skills
- Daily tasks
- Career path and progression
- Current opportunities

Research Ideas:

Chef Food Technologist/Scientist Food Quality Control Inspector Dietician Restaurant Manager Catering Manager



National Careers Service

We provide information, advice and guidance to help you make decisions on learning, training and work.

This service is available to people who live in England.

Skills assessment	Explore careers	Find a course
Learn more about your skills and match them to potential new careers.	Choose from over 800 career profiles to discover what each job involves.	Look for online learning opportunities and training courses local to you.
Assess your skills	Search job profiles	Look for courses
	Careers advice	
Making career choices	Getting a job	Progressing your career
Whether starting your career, changing job or if you have been	Be successful in the recruitment process with tips on great CVs,	Move up in your career by developing new skills. Find
affected by COVID-19, understand and make the right choice for you.	interviews and graduate scheme applications.	opportunities like volunteering and online learning.
About us	Speak to a careers adviser	Follow us
The National Careers Service can help you with your career, learning	Wherever you are in your decision- making, you can call us on	Y Twitter
and training choices. Find out more	0800 100 900 or use webchat.	f Facebook
about the different ways we can support you.		in LinkedIn





Why not teach Food & Nutrition?

Start in the classroom, where you go from there is up to you. Bring your passion for your subject, keep learning, and pass your knowledge onto others

Love to keep

learning?

- No two days are the same and neither are the pupils
- Once qualified you can teach throughout your life
- You could teach abroad

Viendra's Story

Why is STEM important?

- It boosts essential skills such as problem solving and curiosity
- It helps you see and understand the wider world around you
- It helps young people become future entrepreneurs

Explore teaching The right skills to teach?

Every Lesson

Shapes a Life

• Progress your career into leadership and management

• Bring your outside interests into the classroom and your subject

Love to nurture

imagination?

What makes a great teacher?







	GC there are different routes you can take to be a te A minimum GCSE Grade 4 or above in English ar	eacher there are a few essential things that y		
		valent qualification		
Alevel	T Level	Vocational/Technical Qualification	Annronticochin	
A levels are 2 years of study	T Levels are nationally recognised, technical qualifications for 16–19-year- olds. Designed by leading employers, one T Level is equivalent in size to 3 A levels	These include BTEC, Applied General Qualifications (AGQ) and Vocational Technical Qualifications (VTQ) – all at Level 3	Apprenticeship Apprenticeships are jobs which combine practical work and study. Intermediate is Level 2, Advanced is Level 3	
↓			↓	
Degree	Level 4/5 qualifications		Higher apprenticeships	
Complete a degree course It is possible to get QTS as part of an		Complete a L4/5 course and top up to a degree – L4/5 includes Certificate of HE, Diploma of HE, Higher Technical Qualification (HTQ), HNC, HND and Foundation degrees		
undergraduate degree, for example:			Degree apprenticeships	
 Bachelor of Arts (BA) with QTS Bachelor of Education (BEd) with QTS Bachelor of Science (BSc) with QTS 	♥ Top up to a degree (Level 6) in a year of full-time study		Degree apprenticeship (Level 6-7). There is a Level 6 Teaching apprenticeship programme	
↓			↓	
	Initial Teacher Training (ITT) with	n qualified teacher status (QTS)		
	Теас	her		



Why not teach activity?



- Pick a topic in Food and Nutrition you think you would like to try and teach
- Agree your choice of topic with your teacher and the length of session (and with which group)
 (It may be the perfect opportunity to try this with a younger class lower down the school, or as a transition activity for Y6)
- Plan a short activity to cover the topic in a way you feel will be engaging and memorable for your peers as part of a lesson starter, main activity or plenary

Consider:

- What are you trying to achieve (teach)? Be clear what information you intend to impart
- How will you make it fun? How will you make it 'stick'? How long will this take?
- What type of activity will you plan for? (written/practical)
- How will you know others have learned it?
- How will you make sure everyone is stretched and challenged?
- What will the end-product be?

Once you have checked it with your teacher, try the lesson with a small group (as agreed by your teacher) Try and get feedback during and after the session from those in the lessons and from the teacher


After, consider:

- What you enjoyed about the experience
- Whether this is something, with training, you would enjoy
- How you felt when others learned from you

Non-obvious jobs using Food and Nutrition: Ever thought about..?

- How to become a Personal Trainer: Louis' story
- How to become a Chocolate maker: Max's story
- How to become a Dental lab Assistant: Tom's story
- Careers ideas and information - Hospitality
- Careers ideas and information - Home economics/Food

icould



Consumer Scientist | Explore

Cellar Technician | Explorecareers |

National Careers Service















MYPATH Job of the week (Food and Nutrition)









The world will be changing drastically in the next few years to cope with the impact of climate change and nature loss, and the need to lower greenhouse gas emissions and unsustainable practices. How might this steer your choice of career path using your Food and Nutrition skills?

Food and Nutrition careers in a changing world:

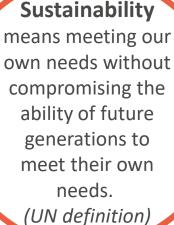
How can I future-proof my career pathway?

My Learning

My Future



Founders4Schools ducational Trus









Food and Nutrition careers in a changing world



Sustainability Manager (Zero Carbon Farm)









Villiers Park Educational Trust



Every career can be sustainable 1. Use your skills and passion for sustainability to help businesses adapt 2. Work for a company with sustainable values 3. Innovate for a sustainable future





GATS

A spotlight on Technicians using Food and Nutrition



Discover here how the technical jobs related to Food and Nutrition keep industries 6 moving and the real difference technicians make in our lives. R046 R017 R048 Food Brewing Food science Packaging Technician Technician Technician R047 R102 R030 Food Agricultural Crop Maintenanc Technician Technician e Technician Technicians We make the Visit the Gallery here **Find further resources here** difference







7 Food and Nutrition Pathways









7 Combine Study and Work

Apprenticeships

- Dietitian
- Hospitality team member
- Fishmonger
- Butcher
- Advanced Baker

- Senior Production Chef
- Dairy Technologist
- Commis Chef
- Food & Drink Engineer
- Chef de Partie

T Levels

T Levels | National Careers Service

T Levels | Science

T Levels | Agriculture, Lane Management and Production

T Levels | Catering

VTQs

Vocational Technical Qualifications (VTQs) | National Careers Service

- Food Science and Nutrition
- Professional Cookery
- Professional Chefs
- Global Hospitality

- Food safety in Catering
- Hospitality and Catering
- Nutrition
- Professional Bartending





7 Study Pathways

HTQs (Higher Technical Qualifications)

Higher technical qualifications (HTQs) | National Careers Service

You might find courses in:

- Applied Baking Pastry and Technology
- Hospitality
- Food Preparation and Nutrition
- Sensory Science
- Human Nutrition
- Catering and Hospitality Management







A levels

A levels | National Careers Service

You might find courses in:

• Food

Higher education

<u>Higher education | National Careers Service</u> <u>You can explore undergraduate courses in Food-science</u> <u>You can explore undergraduate courses in Hospitality, Leisure andTourism</u>

You might find courses in:

- Quality and safety across the food chain
- Sensory Science
- Human Nutrition
- Food Chemistry
- Sustainable Agriculture and ingredient sourcing
- Hospitality and Catering



7 | P Work Pathways

Supported internships with an education, health and care plan

Supported internships | National Careers Service

Watch Saul's story

You might read about:

- Access to Work Funding (if you have a disability or health condition)
- Preparing for Adulthood
- <u>Talking Futures</u> (A parents' toolkit for career conversations)





School leaver schemes

School leaver schemes | National Careers Service

You might read about:

- How to fill in an application form
- How to write a CV
- Interview help
- Progressing your career (Careers Advice from NCS)







7 University League Tables

See at a glance the university ranking for Food and Nutrition

Food and Nutrition Rankings (thecompleteuniversityguide.co.uk)

Filter by:

- Overall score
- Entry standards
- Student satisfaction
- Research quality
- Research intensity
- Graduate prospects







Discover Uni

Have you ever considered if higher education is right for you?

1.Go to https://discoveruni.gov.uk/

2. Search for a course or subject

(You should get a page of search results, you can filter these by university or college, whether you want to study full or part time or perhaps you want to see that courses are near you)

Once you have had a look at a few different courses and subjects now it is time to compare some side by side

3. Check out this video which shows you how to use our comparison tool <u>https://youtu.be/dBFzCQgTp8I</u> - Pick 5 courses and add these as a saved course and then you can compare

4. Once you have your chosen five side by side, try to answer the following questions:

- a. What kinds of qualifications do students on the course have when they start the course?
- b. How many have a placement year?
- c. How many courses let you study abroad?
- d. Which has the highest student satisfaction rating? How do you know this?
- e. What kinds of job do graduates from this course go on to?
- f. Which course has the highest salary after three years? (higher/lower than national average)
- g. Choose your favourite course and explain why you chose this course over the others?





Discover Uni

Have you ever considered if higher education is right for you?

1.Go to https://discoveruni.gov.uk/

2. Search for a course or subject

(You should get a page of search results, you can filter these by university or college, whether you want to study full or part time or perhaps you want to see that courses are near you)

Once you have had a look at a few different courses and subjects now it is time to compare some side by side

3. Check out this video which shows you how to use our comparison tool <u>https://youtu.be/dBFzCQgTp8I</u> - Pick 5 courses and add these as a saved course and then you can compare

4. Once you have your chosen five side by side, try to answer the following questions:

Is the data I am looking at for a course or a subject?

- a. What year, or years, does the data relate to?
- b. How many students or graduates is this data based on?
- c. Does the data represent all the students on the course or subject area?
- d. Does the data include people like me?
- e. What factors might impact the data?





In 10 years time...

Job in 10 years time (related to Food and Nutrition):

What GCSEs helped you get this job:

What KS5 Pathways choice did you make and what did you study:

Apprenticeship T level

A Level

other L3 equivalent

Post 18 pathways choices did you make: explain:

Study & Work

Study

Work

Essential skills used in the job:

Progression route:



My Learning My Future		Sul —	bject chosen (related to F	Food and Nutrition):		ECAREERS & COMPANY
	Local coll	ege options:	Local apprenticeshi	ps options:	Other options:	
2		Ţ	he pros and cons of thes	e options for mo:		
My local options	5	Pros		Cons:		
	-	(Consider how these will a	apply and explain:		
		Convenience	e		//	
			cumstances			
		Other	Final shairs		_//	
			Final choice –			





Prepare a 3 - 5 minute talk to share with a small group on any role that interests you related to Food and Nutrition

What's the role



Where do you need to go to carry out the role



Where has the interest come from



What's the chances of getting this role



What do you need to do to become one



Where can you go to study and what level of study



What might a typical day look like

Who do you look up to in this role







My career path....





Essential Skills

Here are three key skills needed for a career that uses

Food and Nutrition





here

Watch

here

8

8

strategies to overcome

setbacks and achieve

The ability to

goals

use tactics and

Supporting, encouragin g and developing others to achieve a shared goal

Video	Skills Builder	Skills Builder	Skills Builder
	Resource KS3	Resource KS4	Resource Post 16
<u>Watch</u> here	Short Lesson Staying Positive St ep 6-8	<u>Short Lesson</u> <u>Staying Positive</u> <u>Step 8-10</u>	<u>Short Lesson</u> <u>Staying Positiv</u> <u>e Step 10-12</u>
<u>Watch</u>	<u>Short Lesson</u>	<u>Short Lesson</u>	<u>Short Lesson</u>
	<u>Teamwork Step 6-</u>	<u>Teamwork Step 8-</u>	<u>Teamwork</u>

(**L**

Skills Builder

PARTNERSHIP

Short Lesson Short Lesson Leadership Step 6-Leadership Step 8-10

10

Short Lesson Leadership Step 10-12

Step 10-12

COMPANY

FNTFRP









	Staying Positive	I can do this
Step 6	I keep trying when something goes wrong and encourage others to keep trying too	
Step 7	I look for opportunities in difficult situations	
Step 8	I look for opportunities in difficult situations, and share these with others	
Step 9	I look for opportunities in difficult situations, and adapt plans to use the opportunities	
Step 10	I look for opportunities in difficult situations, and create new plans to use the opportunities	
Step 11	I identify risks and gains in opportunities	
Step 12	I identify risks and gains in opportunities, and make plans to manage them	

My Strength (s)

My area (s) of Development









	Teamwork	Tick which apply
Step 6	I contribute to group decision making	
Step 7	I contribute to group decision making, whilst recognising the value of others' ideas	
Step 8	I contribute to group decision making, encouraging others to contribute	
Step 9	I improve the team by not creating unhelpful conflicts	
Step 10	I improve the team by resolving unhelpful conflicts	
Step 11	I improve the team by building relationships beyond my immediate team	
Step 12	I influence the team by reflecting on progress and suggesting improvements	

My Strength (s)

My area (s) of Development








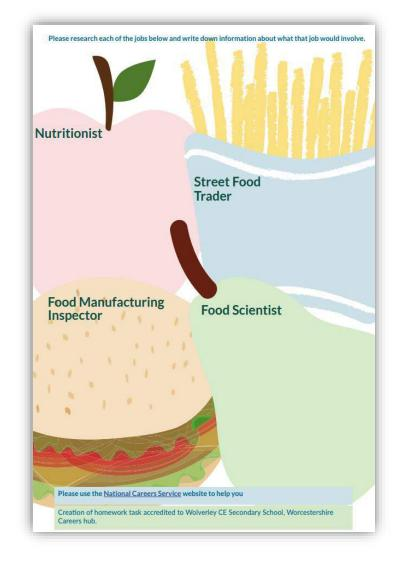
	Leadership		
Step 6	I manage disagreements to reach shared solutions		
Step 7	I recognise my own strengths and weaknesses as a leader		
Step 8	I recognise the strengths and weaknesses of others in my team		
Step 9	I recognise the strengths and weaknesses of others in my team, and use this to allocate roles accordingly		
Step 10	I support others through mentorship		
Step 11	I support others through coaching		
Step 12	I support others through motivating them		
My Strength (s)		My area (s) of Development	





Homework





ECAREERS & ENTERPRISE COMPANY



Use the National Careers Service Explore careers tool to research for this homework

Explore here



EXAREERS & ENTERPRISE COMPANY