

My Learning My Future

Where can studying Religious Studies take you?

Highlighting the relevance of Religious Studies to future careers and opportunities



Why Religious Studies matters

Have you ever considered where studying Religious Studies can take you?

Today, we'll be exploring some of the career opportunities that are available to you, as well as the various pathways you can take to get there. What pathways can you take with this subject?

> What careers can you think of that use Religious Studies?

Why is Religious Studies an important subject? Why study Religion USC Office of Religious & Spiritual Life - YouTube What do you think these roles involve (daily task, etc.)?

*E***CAREERS** &

ENTERPRISE

COMPANY

What skills do you think you might need for these roles?



Explore a career as a...

Here are some example roles and careers linked to

Religious Studies



Prospects case study



Explore a career as a...

Here are some example roles and careers linked to

Religious Studies





Discover more about the role

Explore careers using <u>National Careers Service</u> and find out about what jobs involve and how they are right for you

Includes:

- Average salary
- Typical hours
- Work patterns
- Pathways/How to become
- Essential Skills
- Daily tasks
- Career path and progression
- Current opportunities

Research Ideas:

Charity Fundraiser Religious Leader Community Development Worker Archivist Civil Service Administrator Solicitor



National Careers Service

We provide information, advice and guidance to help you make decisions on learning, training and work.				
This service is available to people who live in England.				
Skills assessment	Explore careers	Find a course		
Learn more about your skills and match them to potential new careers.	Choose from over 800 career profiles to discover what each job involves.	Look for online learning opportunities and training courses local to you.		
Assess your skills	Search job profiles	Look for courses		
	Careers advice			
Making career choices	Getting a job	Progressing your career		
Whether starting your career, changing job or If you have been affected by COVID-19, understand and make the right choice for you.	Be successful in the recruitment process with tips on great CVs, interviews and graduate scheme applications.	Move up in your career by developing new skills. Find opportunities like volunteering and online learning.		
About us	Speak to a careers adviser	Follow us		
The National Careers Service can help you with your career, learning and training choices. <u>Find out more</u> about the different ways we can	Wherever you are in your decision- making, you can call us on 0800100900 or <u>use webchat</u> .	Twitter Facebook LinkedIn		
support you.		YouTube		



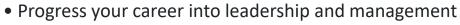


Why not teach Religious Studies?

Start in the classroom, where you go from there is up to you. Bring your passion for your subject, keep learning, and pass your knowledge onto others

- No two days are the same and neither are the pupils
- Once qualified you can teach throughout your life
- You could teach abroad

Explore teaching



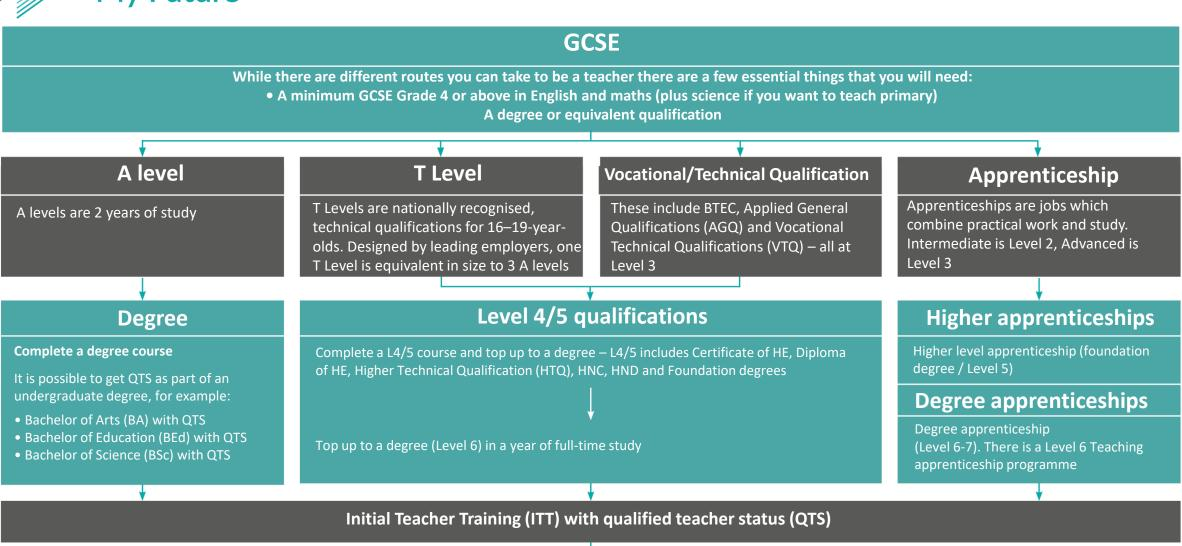
• Bring your outside interests into the classroom and your subject







COMPANY



Teacher



My Learning My Future Why not teach activity?



- Pick a topic in Religious Studies you think you would like to try and teach
- Agree your choice of topic with your teacher and the length of session (and with which group)
 (It may be the perfect opportunity to try this with a younger class lower down the school, or as a transition activity for Y6)
- Plan a short activity to cover the topic in a way you feel will be engaging and memorable for your peers as part of a lesson starter, main activity or plenary

Consider:

- What are you trying to achieve (teach)? Be clear what information you intend to impart
- How will you make it fun? How will you make it 'stick'? How long will this take?
- What type of activity will you plan for? (written/practical)
- How will you know others have learned it?
- How will you make sure everyone is stretched and challenged?
- What will the end-product be?

Once you have checked it with your teacher, try the lesson with a small group (as agreed by your teacher) Try and get feedback during and after the session from those in the lessons and from the teacher

After, consider:

- What you enjoyed about the experience
- Whether this is something, with training, you would enjoy
- How you felt when others learned from you





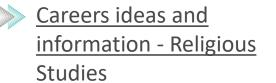
Non-obvious jobs using Religious Studies: Ever thought about..?

could

How to become a Coroner's Officer: Bryony's story

- How to become an Outreach Pastor: Jacob's story
 - How to become a Digital Marketing Entrepreneur: Melissa's story

https://www.bbc.co.uk/bit BBC **Bitesize** esize/articles/zhst2sg



Everyone Can Be Creative

Montessori Teacher | Explore careers | National Careers Service

Prosion Instructor | Explore careers | National Careers Service

Immigration Officer | Explore careers | National Careers Service

Nationa Careers Service

https://nationalcareers.ser vice.gov.uk/explore-careers





MYPATH Job of the week (Religious Studies)













Religious Studies careers in a changing world: How can I future-proof my career pathway?

The world will be changing drastically in the next few years to cope with the impacts of climate change and nature loss, and the need to lower greenhouse gas emissions and unsustainable practices. How might this steer your choice of career path using your Religious Studies skills?







Founders<mark>4</mark>Schools







Religious Studies careers in a changing world



Community Enabler



Human Rights Lawyer





 Villiers Park
 Founders4Schools

 Educational Trust
 Founders4Schools



Every career can be sustainable 1. Use your skills and passion for sustainability to help businesses adapt 2. Work for a company with sustainable values 3. Innovate for a sustainable future





My Learning My Future A spotlight on Technicians using Religious Studies





Discover here how the technical jobs related to Religious Studies keep industries moving and the real difference technicians make in our lives.









CAREERS & ENTERPRISE COMPANY

7 Religious Studies Pathways









7 Combine Study and Work

Apprenticeships

- Teaching Assistant
- Youth Worker
- Nursery Nurse
- Childcare Assistant
- Early years Assistant

- Adult Care Worker
- Quality Administrator
- Clerical Administrator
- Legal Office Administrator
- Community Care Assistant

T Levels

T Levels | National Careers ServiceEducation and Childcare T Levels | Management and Administration T Levels | Legal Services

VTQs

Vocational Technical Qualifications (VTQs) | National Careers Service

- Learning Support
- Education and Training

- Learning and Development
- Supporting Adults and Young People in Essential Skills







7 | 🕞 Study Pathways

HTQs (Higher Technical Qualifications)

Higher technical qualifications (HTQs) | National Careers Service

You might find courses in:

- Theology
- Theology (Youth and Community)
- Mission and Ministry
- Theology and Ministry
- Biblical Studies and Theology





ENTERPRISE COMPANY

A levels

A levels | National Careers Service

You might find courses in:

- Religious Studies
- Philosophy
- Politics

Higher education

<u>Higher education | National Careers Service</u> <u>You can explore undergraduate courses in Religious Studies</u>

You might find courses in:

- Mission and Ministry
- Theology and Ministry
- Theology
- Religious Education
- History and Theology
- Religious, Moral and Philosophical Studies

- Religions and Theology
- Religion, Culture and Society
- Classical Studies and Theology
- Religions, Philosophies and Ethics



7 Work Pathways

Supported internships with an education, health and care plan

Supported internships | National Careers Service

Watch Saul's story

You might read about:

- Access to Work Funding (if you have a disability or health condition)
- Preparing for Adulthood
- <u>Talking Futures</u> (A parents' toolkit for career conversations)





School leaver schemes

School leaver schemes | National Careers Service

You might read about:

- How to fill in an application form
- How to write a CV
- Interview help
- Progressing your career (Careers Advice from NCS)





7 University League Tables

See at a glance the university ranking for Theology and Religious Studies

Theology and Religious Studies Rankings (thecompleteuniversityguide.co.uk)

Filter by:

- Overall score
- Entry standards
- Student satisfaction
- Research quality
- Research intensity
- Graduate prospects







Discover Uni

Have you ever considered if higher education is right for you? 1.Go to https://discoveruni.gov.uk/

2. Search for a course or subject

(You should get a page of search results, you can filter these by university or college, whether you want to study full or part time or perhaps you want to see that courses are near you)

Once you have had a look at a few different courses and subjects now it is time to compare some side by side

Discover

3. Check out this video which shows you how to use our comparison tool <u>https://youtu.be/dBFzCQgTp8I</u> - Pick 5 courses and add these as a saved course and then you can compare

4. Once you have your chosen five side by side, try to answer the following questions:

a. What kinds of qualifications do students on the course have when they start the course?

b. How many have a placement year?

c. How many courses let you study abroad?

d. Which has the highest student satisfaction rating? How do you know this?

e. What kinds of job do graduates from this course go on to?

f. Which course has the highest salary after three years? (higher/lower than national average)

g. Choose your favourite course and explain why you chose this course over the others?





Discover Uni ECAREERS & ENTERPRISE COMPANY

Discover Uni

Have you ever considered if higher education is right for you? **1.Go to** <u>https://discoveruni.gov.uk/</u>

2. Search for a course or subject

(You should get a page of search results, you can filter these by university or college, whether you want to study full or part time or perhaps you want to see that courses are near you)

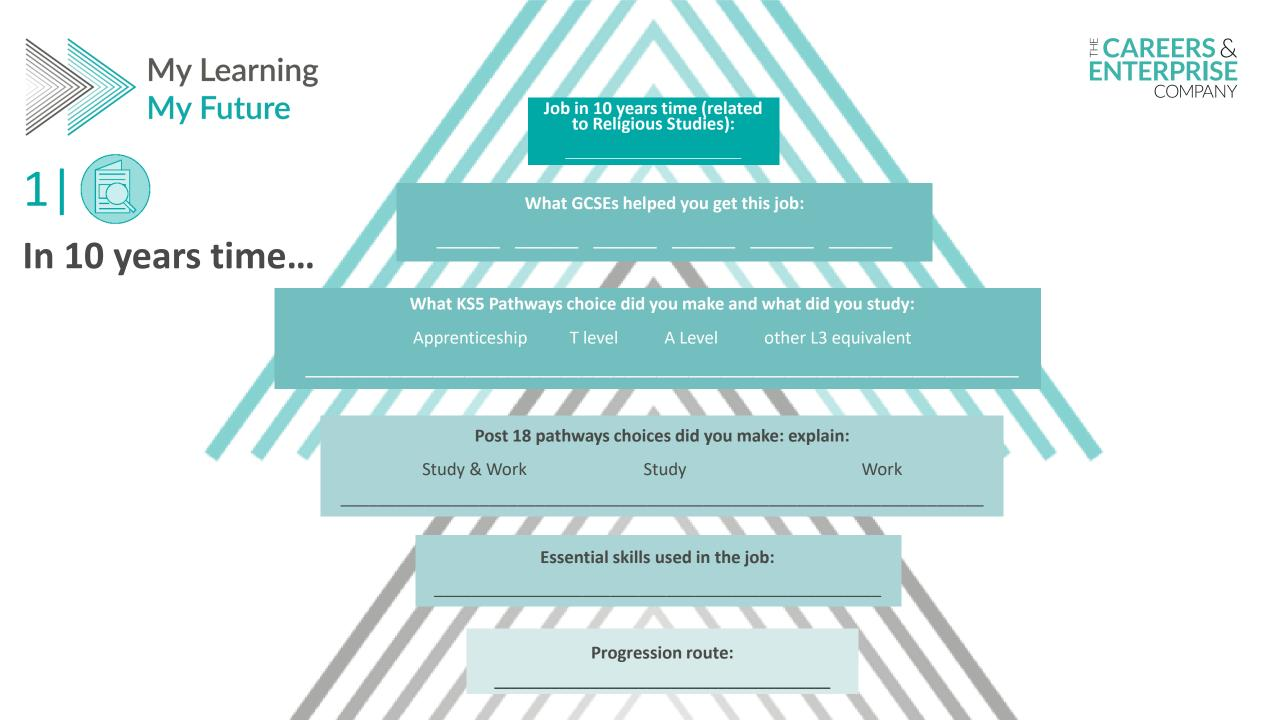
Once you have had a look at a few different courses and subjects now it is time to compare some side by side

3. Check out this video which shows you how to use our comparison tool <u>https://youtu.be/dBFzCQgTp8I</u> - Pick 5 courses and add these as a saved course and then you can compare

4. Once you have your chosen five side by side, try to answer the following questions:

Is the data I am looking at for a course or a subject?

- a. What year, or years, does the data relate to?
- b. How many students or graduates is this data based on?
- c. Does the data represent all the students on the course or subject area?
- d. Does the data include people like me?
- e. What factors might impact the data?



My Learning My Future	Subject chosen (relate	ed to Religious Studies):	ECAREERS & ENTERPRISE COMPANY
	Local college options: Local apprentice	eships options: Other	options:
2	The pros and cons of	these options for me:	
My local options	Pros:	Cons:	ous Studies): ENTERPRISE ons: Other options: ons for me: Cons: ind explain:
	Cost Travel Convenience Aspirations Personal circumstances Other	sen (related to Religious Studies):	







Prepare a 3 - 5 minute talk to share with a small group on any role that interests you related to Religious Studies





Where do you need to go to carry out the role



Where has the interest come from



What do you need to do to become one



Where can you go to study and what level of study



What's the chances of getting this role



Who do you look up to in this role



What might a typical day look like



My career path....







8 **Essential Skills**

Here are three key skills needed for a career that uses

Religious Studies





Supporting, g and develo others to ac shared goal



COMPANY



The use of imagination and the generation of new ideas	<u>Watch</u> <u>here</u>	Short Lesson Creativity Step 6-8	<u>Creativity Step 8-</u> <u>10</u>	<u>Creativity Step</u> <u>10-12</u>
The ability to find a solution to a situation or challenge	<u>Watch</u> <u>here</u>	<u>Short Lesson</u> <u>Problem Solving</u> <u>Step 6-8</u>	<u>Short Lesson</u> <u>Problem Solving</u> <u>Step 8-10</u>	<u>Short Lesson</u> <u>Problem</u> <u>Solving Step</u> <u>10-12</u>
Supporting, encouragin g and developing others to achieve a shared goal	<u>Watch</u> <u>here</u>	<u>Short Lesson</u> Leadership Step 6- <u>8</u>	<u>Short Lesson</u> Leadership Step 8- 10	<u>Short Lesson</u> Leadership Step 10-12





	Creativity	Tick which apply
Step 6	I use creativity in the context of work	
Step 7	I use creativity in the context of my wider life	
Step 8	I develop ideas by using mind mapping	
Step 9	I develop ideas by asking myself questions	
Step 10	I develop ideas by considering different perspectives	
Step 11	I innovate effectively when working in a group	
Step 12	I innovate effectively by seeking out varied experiences and stimuli	

My Strength (s)

My area (s) of Development







	Problem Solving			Tick which apply
Step 6	I explore complex problems by identifying when there are no simple technical solutions			
Step 7	I explore complex problems by building my u	ndersta	anding through research	
Step 8	I explore complex problems by analysing the causes and effects			
Step 9	I create solutions for complex problems by generating a range of options			
Step 10	I create solutions for complex problems by evaluating the positive and negative effects of a range of options			
Step 11	I analyse complex problems by logical reasoning			
Step 12	I analyse complex problems by creating and testing hypotheses			
	My Strength (s)		My area (s) of Development	









	Leadership		
Step 6	I manage disagreements to reach shared solutions		
Step 7	I recognise my own strengths and weaknesses as a leader		
Step 8	I recognise the strengths and weaknesses of others in my team		
Step 9	I recognise the strengths and weaknesses of others in my team, and use this to allocate roles accordingly		
Step 10	I support others through mentorship		
Step 11	I support others through coaching		
Step 12	I support others through motivating them		
My Strength (s)		My area (s) of Development	





[⊭]CAREERS & **ENTERPRISE** COMPANY

