PARENT GUIDE

COMPLETING YOUR
FORM

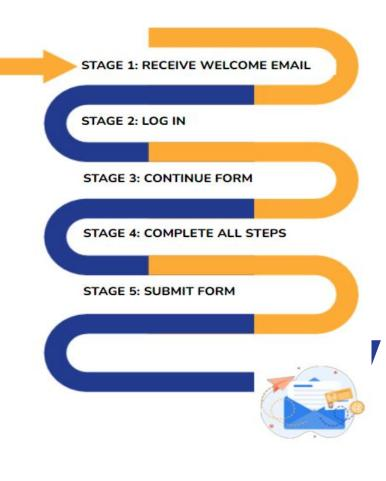
HOW-TO GUIDE



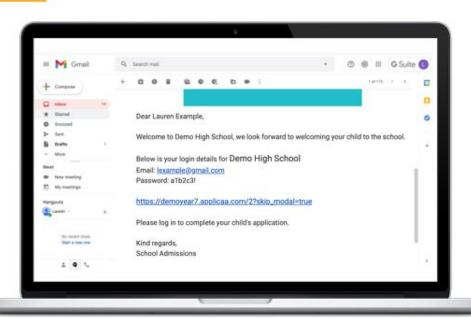


We require some information from you to complete your child's form.

Please follow the 5 stages to help you do this.



RECEIVE WELCOME EMAIL



- The school will send you a welcome email
- This includes your username (email) & password
- Click on the login link provided



02 LOGIN



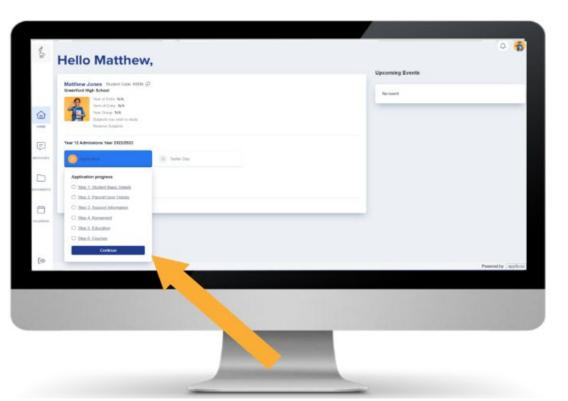
Login as Existing User

Login using your email address & password.

Please check your emails for your username & password or use the "forgot your password" link

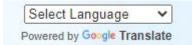
03

CONTINUE FORM





Phandy tip - if English is your second language, you can use Google Translate to help you complete the form



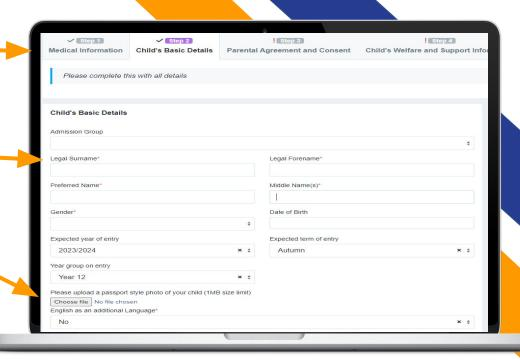
COMPLETE ALL STEPS

04

- 1 Complete all steps
- Any fields with an asterisk * are mandatory. If left blank you will not be able to submit the form
- You can upload a document or a photo by clicking 'Choose file'

Choose file No file chosen

Form later by clicking Save Progress and Close at the bottom of each step



05

SUBMIT FORM

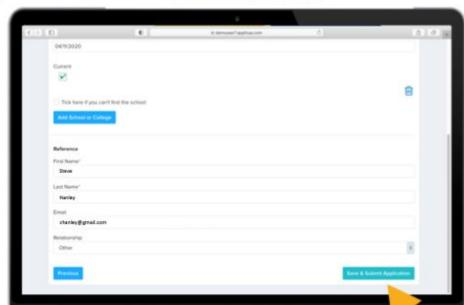
1

Once all steps are complete, Click "Submit Form"


2

If you would like to go back & modify, click "Previous"











THANK YOU

For Your Attention